

SHERIFF'S OFFICE

ROBERT A. HARDWICK, SHERIFF



2021



"SERVE WITH EXCELLENCE"

Visit our website: WWW.SJSO.ORG AND FOLLOW US ON SOCIAL MEDIA







MESSAGE FROM THE SHERIFF

Dear St. Johns County Citizens,

It is my honor to present to you the 2021 St. Johns County Sheriff's Office Annual Report. This report shows the great work your lead law enforcement agency in St. Johns County has accomplished over the last year and provides a deeper look into how our agency functions.

The men and women of the St. Johns County Sheriff's Office are solely dedicated to serving the citizens of St. Johns County with excellence 24/7. Likewise, I have found it equally humbling, that the people of St. Johns County embrace the men and women of the St. Johns County Sheriff 's Office right back. This positive relationship is the result of an ongoing commitment to transparency, community partnerships, and being present daily in each corner of our county.

The relationships we share from business owners, to local government leaders, and citizens, ensure that our county is the best place to live, work, play, raise a family, and retire. Those tenets of ensuring that our county is safe, desirable, and offers a great quality of life, are basis for what we do each day.



As we look to the future, my hope is to continue to increase salaries, improve our facilities, and ensure we provide the best customer service to our citizens and visitors.

I also would like to take this time to thank you for the incredible opportunity to serve as your elected Sheriff. I am beyond proud to be leading this agency in the best county in the State of Florida.

Should you have any questions, please feel free to reach out.

Sincerely,

Robert A. Hardwick

Sheriff



COMMAND STAFF

EXECUTIVE STAFF











































2021 YEAR IN REVIEW

OFFICE OF THE SHERIFF

SQUARE MILES 601 LAND 221 WATER



286,388

POPULATION OF ST. JOHNS COUNTY



1.28
DEPUTIES
PER 1000
RESIDENTS

746 CALLS PER DAY

115,981911 CALLS



3,705
ARRESTS
*Total Bookings



MAJOR DRUGS SEIZED

2,8916 COCAINE

2,560G

911G

E M

FENTANYL

415 AVERAGE DAILY INMATE POPULATION

4,921
TRAFFIC CRASHES



11,837
OFFENSE REPORTS

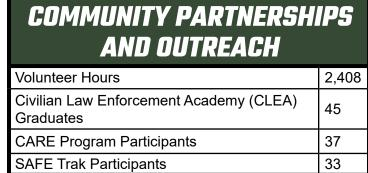


CRIME PREVENTION	
Personal Safety Programs	30
Neighborhood Watch Events	50
Community Meetings/Programs	49
Senior Programs	71
Security Surveys - Residential/Commercial	15
Crime Prevention Booths	35
Cuddly Care Programs	8
Kids Programs/Talks	16
Robbery Prevention/Bank Safety Programs	3
Identity Theft Programs	31



OPERATION MEDICINE CABINET

Medicine Collected & Disposed 1,104 lbs



HONOR GUARD	
Color Presentations	15
Funerals	22
Law Enforcement Memorials	5
Parades	1



MEDIA

Facebook average annual reach was 4.4 million which was a 65.1% increase from the year prior.

Instagram average annual reach was 113.9 thousand (k) which was a 20% increase from the year prior.

Our average Facebook page visits were 310.2k which was a 13.9% increase from the year prior.

Our average Instagram profile visits were 53.6k which was a 266.1% increase from the year prior.

There were a total of 9k new Facebook page likes.

There were a total 1.3k new Instagram page likes.

Our video with the most views had over 1.7 million views.

800+ media inquiries





PATROL DIVISION

In 2021 the St. Johns County Sheriff's Office reimplemented the bicycle unit. The primary goal of bicycle deputies is to allow the community to have more face to face contact with law enforcement. By utilizing bicycles, deputies are able to interact organically with citizens as they bike through neighborhoods and parks. The bicycle deputies are highly visible and easily approachable to the public, which promotes interaction, communication, and community policing. Bicycle patrol officers can be deployed in many police functions. They can be used to patrol residential neighborhoods, business, entertainment, and shopping districts during their regular scheduled shifts. Bicycle officers can patrol in high crime areas, work crowd control, and assist in undercover and stealth operations. In addition, police bicycle officers ride in special events, malls, parking lots, city parks, etc., or other areas as dictated by large attendance or when defined by intelligence.

BICYCLE DEPUTIES	
Arrests	12
Uniform Traffic Citations Issued	7
Written Warnings	58
Verbal Warnings	73
Citizen Contact	1,697
Schools Patrolled	42
Suspicious Person/Vehicles	78
Missing Persons/Children	7
Assist Citizens	21
Trespassing	13
Bike Violations	54
Other Calls for Service	25
Community Events/Details	23



BEACH PATROL	
Written Warnings	1,270
Verbal Warnings	2,127
Habitat Conservation Violations	264
County Citations	68
Parking Tickets	64
Reports	89
Traffic Citations	255
Arrests	12
Charging Affidavits	8

PUBLIC SERVICE ASSISTA	NTS
Calls for Service	5,792
Written Reports (General Offense Reports)	111
Crashes Investigated	1,165
Funeral Escort	5
Uniform Traffic Citations Issued	633
Written Warnings	502

TRAFFIC	
Calls for Service	13,725
Uniform Traffic Citations Issued	4,627
Special Assignments	1,125
Written Warnings	6,293
Crashes Investigated	538
General Offense Reports	378
DUI Arrests/Citations	745
Traffic Fatalities	13
Funeral Escort *TOTAL PSA TRAFFIC*	85



YOUTH RESOURCE DEPUTY ACTIVITY IN ST. JOHNS COUNTY SCHOOLS HIGH **MIDDLE** K-8 **ELEMENTARY SCHOOLS SCHOOLS SCHOOLS SCHOOLS Programs Provided** 295 189 189 324 Students Counseled 1,277 2,691 1,639 2.801 **Parent Conferences** 129 609 330 330 After School Activities 162 93 129 48 Arrests 10 0 1 0 Complaint Affidavits 20 4 2 2

16

*Numbers are for School Years

Civil Citations



86



4

9

POLICE ATHLETIC LEAGUE (PAL)

Police Athletic League (PAL) Youth Participants	1,650
PAL Volunteer Hours	6,203
Explorer Program Youth Participants	46





PATROL STATISTICS BY DISTRICT

NORTHEAST DISTRICT

	<u> 2019</u>	<u> 2020</u>	<u> 2021</u>
Calls for Service	82,140	81,451	74,351
Offenses	4,021	3,468	3,348
Traffic Citations	2,075	2,110	1,716
Traffic Warnings	7,638	6,096	5,847
Crashes	1,730	1,483	1,854
Arrests Made	780	731	951

NE

SAPD

SAB

SE

NORTHWEST DISTRICT

	<u>2019</u>	<u>2020</u>	<u>2021</u>
Calls for Service	76,424	59,255	64,826
Offenses	2,680	2,546	2,547
Traffic Citations	3,301	2,050	2,707
Traffic Warnings	8,128	6,664	7,386
Crashes	2,142	1,990	2,590
Arrests Made	602	484	572



	<u> 2019</u>	<u> 2020</u>	<u> 2021</u>
Calls for Service	35,717	35,655	38,122
Offenses	2,271	2,225	1,785
Traffic Citations	1,881	1,056	1,195
Traffic Warnings	10,056	4,833	6,473
Crashes	983	1,181	1,252
Arrests Made	638	617	751



	<u> 2019</u>	<u> 2020</u>	<u> 2021</u>
Calls for Service	35,065	33,681	50,529
Offenses	3,080	2,666	2,326
Traffic Citations	1,422	1,110	832
Traffic Warnings	7,689	4,003	3,431
Crashes	1,787	1,572	1,851
Arrests Made	827	259	682





CRIMINAL INVESTIGATIONS

INTERNAL AFFAIRS		
Investigated Complaints		
Complaints from Citizens	2	
Complaints from Other Sources	19	
Total	21	
IA Cases by Division		
LENF	9	
CORR	10	
FINS	0	
GNSV	0	
SHRF	0	
IA Cases by Level/Type		
AI-1	1	
Al-2	19	
CDI	1	
Violation Results on Investigated Complaints		
Sustained		
Unfounded	6	
Not Sustained	4	
Exonerated	2	
Withdrawn	0	
Policy Failure	0	
Total Number of Findings Sustained	27	
Total Number of Findings other than Sustained		
Total Number of Findings	39	



SEXUAL PREDATOR OFFENDER TRACKING (SPOT)

Total Cases Screened	59
Cases Assigned to Detective for Follow-up	55
Total Criminal Charges from Investigations	26

INTERNET CRIMES AGAINST CHILDREN (ICAC)

Cases Investigated	98
NCMEC (Cyber Tips)	63
Arrests	18

SPECIAL VICTIMS	
Total Cases Screened	1,212
Cases Assigned to Detectives for Follow-up	363
Total Criminal Charges from Investigations	91
Arrests	29
Warrant Affidavits	62
Search Warrants	43
Offenders on GPS Tracking	182
INVEST Reviews/Investigations	1,766

VICTIM ADVOCATE PROGI	RAM
Total Number of Victims Served	2,770
Victim Compensation Forms	88
Information and Referrals	5,182
Emotional Support/Safety Services	1,637

968

1,336

Criminal/Civil Justice Assistance

Call-Outs

Personal Advocacy/Accompaniment

REAL-TIME INTELLIGENCE CENTER (RTIC)

GENIER (KIIG)	
Bulletins	460
Crimestopper Tips Received	457
Intelligence Requests Completed	577
RTIC Assists	776



	2000年1月1日
FORENSICS 1 CT 1 CT	
Property Room Items Submitted	15,434
Crime Scenes Processed	191
Latents	
Latent Comparisons	11,806
Items Processed In House	2,015
Manual Identifications	141
AFIS Searches	327
AFIS Hits	92
Biology Screenings	
Areas Tested	130
Items Examined	12
Cell Phones/Tablets	305



SPECIAL INVESTIGATIONS		
Cases Investigated	143	
Arrests/Complaint Affidavits Filed	105	
Cannabis	4,305 grams	
Powder Cocaine	2,878 grams	
Crack Cocaine	13 grams	
Prescription Pills	228 pills	
Heroin	44 grams	
Meth	2,560 grams	



MAJOR CRIMES	
Total Cases Screened	462
Cases Assigned to Detectives for Follow-up	225
Total Criminal Charges from Investigations	45
Arrests	17
Warrant Affidavits	28
Death Investigations	248
Violent Crime Investigations	40
Search Warrants	84
Traffic Homicides Investigated	2
Officer Involved Shootings	1
Cold Cases Reviewed	2
Homicides Investigated	4
Homicides Investigated as a result of an OD	1

OPERATIONS

COMMUNICATIONS	
Telephone Calls Incoming/Outgoing	392,127
Administrative Telephone Calls Incoming/ Outgoing	276,146
Incoming 911 Calls	115,981
Calls for Service (Including SABPD Dispatch)	286,589
Busiest Day	5/29/2021
Average Daily Total	746

Average Daily Total	746
TRAINING UNIT	
In-service Training	
Certified Classes	24
Certified Attendees	575
Civilian Classes	20
Civilian Attendees	420
Open Range	
Sessions	20
Attendees	120
Special Training Classes	34
Special Events	7
Firing Range Training Hours	1,420


176

520

Scenario/Simulator Training Hours

Driving Track Training Hours





ALARMS	
Residential Alarm Registrations	15,984
Business Alarm Registrations	2,235
New Residential Registrations	1,182
New Business Registrations	172
Total Alarms Registered	18,219
Total False Alarms	5,162
Total Fees Collected	\$183,730



K-9	
Explosive Sniffs/Bomb Threats/ VIP Events	89 Sniffs/ 1,710 Areas
Narcotic Sniffs	372 Sniffs
Felony Assists	80
Engagements	5
Non Engagements	62
Missing Persons/Suicidal Subjects	44
Located Missing Persons/ Suicidal Subjects	11

AGRICULTURAL UNIT	
Calls for Service	120
Livestock Investigations	15
Farm Equipment Escorts	10
Agricultural Trespassing	5
Call Outs	10
Assist Other Agencies	20
Community Events	5
Agriculture Theft/Criminal Mischief	5

AVIATION	
Missions/Hours	564
Calls for Service	488
Missing Persons	18
Assist Patrol	324
Assist Investigations	21
Maritime Search and Rescue	7
Assist Other Agencies	22

BOMB TEAM/EXPLOSIVE ORDNANCE DISPOSAL

Missions	71 calls
Actual Devices	11 Reports

DIVE TEAM	
Call Outs	14







DRONE TEAM	
Orone Assists	1,250
Community Engagement Events	15
Missing Persons	6

INCIDENT MANAGEME	NT TEAM
Special Events	11
Incident Responses	1
Disaster Missions	4

SPECIAL WEAPONS AND TACTICS (SWAT)

Executive Protection	5
Search Warrants	4

UNIFIED COMMAND CENTER TEAM

Missions 12

MARINE UNIT	
Calls for Service	1,017
Vessel Safety Inspections	376
Marine Swimmers/Boaters in Distress	72
Abandoned/Derelict Vessels	28
Call Outs	6
Assist Other Agencies	67

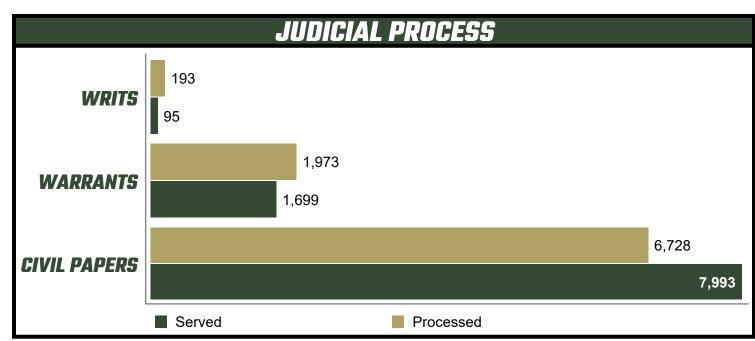
CORRECTIONS




PROGRAMS	
Program Participation by Inmate (Average/Month)	9
GED	9

SUPPORT SERVICES	
Daily Population	433
Inmate Admissions	Inmate Releases
ADULTS 5,073 JUVENILES 154	ADULTS 5,106 JUVENILES 155

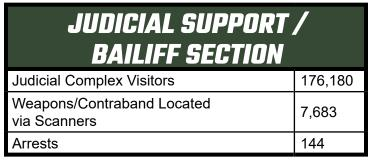






FINGERPRINTING SERVICES

FINGERPRINTING SERVICES RENDERED	
General Public	1,207
Sex Offenders/Predators	1,238
Criminal Registrations	350
Concealed Weapons Permits	182
Total	2,977







GENERAL SERVICES

2021 / 2022 BUDGET			
% Increase	6.58%		
Total Budget	\$94,602,828		

BUDGET BY FUNCTION SPECIAL PROGRAMS \$2,449,343 CORRECTIONS \$24,100,391 LAW ENFORCEMENT \$66,025,547

PUBLICATIONS		
Form Requests Processed		
Revised	190	
Inactivated	181	
New	9	
Total Form Requests	389	
Total Print Orders Closed	757	





COURTESY DESK			
Walk-ins	7,264		
Appointment Coordinations	1,493		
Phone Inquiries/Calls for Service	1,884		
Deliveries	939		
Offense/Incident/Supplement Reports (in person, online, by phone)	891		
No Trespass Signs	175		
Notary Services	188		
Ride-alongs	8		
Comment Forms	32		

INFORMATION TECHNOLOGY	
Work Orders	,
Software	2,680
User Administrator	2,532
Computer Hardware	1,341
Computer Build	325
Network	736
Other	1,241
Total Work Orders	8,855

RECORDS SECTION					
	<u>Main</u> Office	South Office	Northwest Office	Northeast Office	Year Total
Citizens Served	30,810	3,270	13,043	12,984	79,250
Copies of Reports for the Public	3,353	254	383	321	4,311
Finger Prints	N/A	85	361	146	592
Copies of Traffic Crash Reports	748	540	269	323	1,880
Local Backgrounds	2,284	404	1,435	4,381	8,504
Faxed Requests	26	10	25	38	99
Screen Prints (CAD Calls)	4,416	294	459	2,828	7,997
NIBRS Reviews	2,483	76	436	3,742	6,703
Attorney Requests (copies)	1,053	61	291	68	1,476

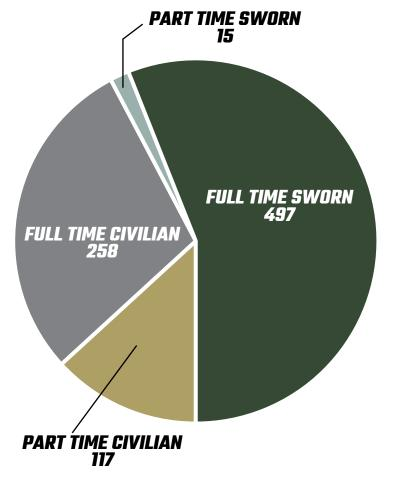
RISK MANAGEMENT	
Employee Requests Processed (Inlcudes: Insurance, Workers' Comp, FML, Restrictive Duty, FRS, Wellness, Deferred Comp, and retirees)	54,560
New Hire Orientations	156

HUMAN RESOURCE		
Applications Received and Reviewed (Does not include internal applications)	982	
Processed		
187		
35		
■ Promotions■ New Hires■ Employee Transfers (Does not include shift to shift and	d TDYs)	





PERSONNEL TOTALS





ST. JOHNS COUNTY SHERIFF'S OFFICE 4015 LEWIS SPEEDWAY, ST. AUGUSTINE, FLORIDA 32084 (904) 824-8304

VISIT OUR WEBSITE: <u>WWW.SJSO.ORG</u> AND FOLLOW US ON SOCIAL MEDIA















